

LED HI-BAY LUMINAIRE





Benefits

- 80% Energy Savings
- Long Life
- Uniform Light Distribution
- Low glare
- Superior CRI
- No Lumen Depreciation
- Constant light intensity throughout temperature range and life
- Universal Input 100-300 Vac, 200-380 Vac
- 50-60 Hz Operation
- Instant ON/OFF
- Cold start
- No audible noise
- Versatile Mounting System
- Greater resistance to shock and vibrations
- RoHS compliant
- Easy Driver Remplacement
- Optional:

 Occupancy Sensor
 Linear Dimming
 Real Time Clock Dimming
 Midnight Dimming
 Smart Light Control
 - -Multi-Level Dimming
 - -Demand/Response
 - -Schedule
 - -Remote control of light intensity

Elumen Lighting Networks 6638, Abrams Saint-Laurent, Québec H4S 1Y1

> T. 514•876•1010 F. 514•876•1010

www.elumenlighting.com

Hi-Bay Luminaire

Elumen introduces the LED Hi-Bay luminaire. Featuring its OptiAC 450 LED driver, LightSpread technology, and its innovative thermal design it yields best in class light efficiency of over 130 lumens/watt delivered resulting in 80% energy savings

LED arrays are mounted in an engineered geometry to provide a uniform light spread. An innovative thermal design maximizes radiation and natural convection cooling that allows the LEDs to operate at lower temperatures for extended life.

Lightweight design and versatile mounting system, it is ideal for many applications such as warehouse, garage, manufacturing plants, parking, parks, tunnels, cold storage and stores.

High Energy Savings

The Elumen Hi-Bay luminaire results in 80% energy savings compared to traditional HID light sources. This energy conservation is directly related to Light Emitting Diodes technology advancement combined with the innovative way Elumen uses its high efficiency Opti AC tm LED drive. Additional savings are generated with the use of our options: Occupancy Sensor, Linear Dimming, Midnight Dimming and RTC Dimming.

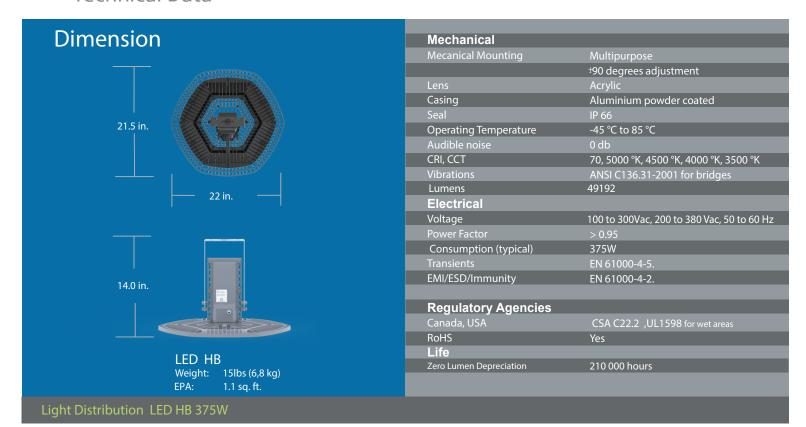
Light Uniformity

In lighting applications, uniformity is more important than absolute intensity. Due to Elumen's unique LED positioning methods, nearly all of the generated light is uniformly distributed over the target area merging perfectly with the adjacent luminaire. Light intensity is uniform throughout the area of illumination, eliminating bright spots typically found under traditional high bay luminaire.

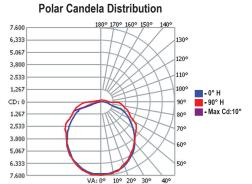
Longevity

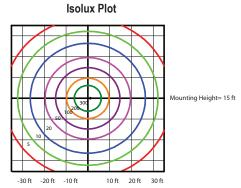
The completely sealed casing of the Elumen Hi-Bay minimizes light depreciation from dust and pollution. Moreover, the aging compensation algorithm of the Opti AC tm LED drive ensures a uniform photometric output during the life of the product. (LLF=0.95) No need for overlighting an installation to reach the maintained illumination required in the lifespan of the light. The cooling system and smart LED control results in energy optimization and extended life.

Technical Data









Ordering										
Series	Color	Power	Color LED	Cable Length	Mounting	LED Driver	Options	Unit Heigh	Location	Feature
НВ	G	375	С	6	SB	С	N	1	1	N
	G=GRAY	375W	C=5000 °K D = 4500 °K E = 4000 °K F = 3500 °K	in feet	SB = Swivel Bracket	C = 100 - 300 Vac	N = No options	1= 14po	I = Indoor	N = None
					PM = Pendant Mount		S = With Occupancy Sensor Input 50% Dimming when no Occupancy T = Embedded Occupancy Sensor R = Real Time Clock (up to 2 periods dimming)	2= 15po	O = Outdoor	R = Reflector H = High Output
					HM = Hook Mount			3= 16po		l IIIgii Gatpat
					LM = Loop Mount			4= 19po		
					DM = Direct Mount			5= 20po		
					RP = Round Pole Moun		L = With AC Linear Dimming Input (10% to 100% intensity)	6= 21po		
							D = 0-10 Vdc Linear Dimming Input (10% to 100% intensity)			
							I = Wireless Remote Control			
		Elumen reserves the right to change spec								change specifications

